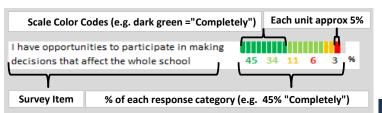
### NORTHSIDE LEARNING HS

# MY VOICE, MY SCHOOL Parent/Guardian Survey 2018 Report

#### **HOW TO READ THIS REPORT**



# **RESPONSE RATE**

## My School's Response Rate

- 73%
- Results not reported for schools with a response rate less than 30%.
- · Response rate estimated by dividing the school's April 2016 enrollment by total number of children parents report having at the school.

### **SCHOOL RECOMMENDATION**

How likely are parents to recommend this school, on a scale of 1 to 10?

My School's Average Score

# **SCHOOL COMMUNITY**

My School's Score	98	VERY STRONG
-------------------	----	-------------

How much do you agree with the following statements about your child's  $\$ school?

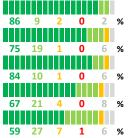


The office staff greets visitors warmly

The support staff (custodians, clerks, cafeteria staff, security) seem to care about the students The school invites me to meetings and special school events

I know what the important issues are in the school

I have opportunities to participate in making decisions that affect the whole school community



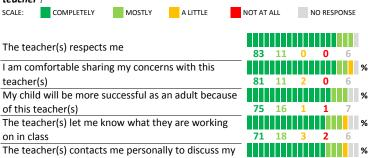
%

**73** 15 4 **3** 

## **PARENT-TEACHER PARTNERSHIP**

My School's Score 99	VERY STRONG
----------------------	-------------

How much do you agree with the following statements about your child's



School ID - 609744 Network - Network 1

### **MEASURE SCORES**

• Scores are calculated by aggregating the response items in that measure, giving more weight to those reponse items that are harder to agree with.

• Because schools are compared to other schools in the district, performance may be labeled "weak" despite having a majority of positive responses to individual items.

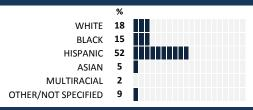
### SCORE SCALE

80-100 VERY STRONG STRONG

**NEUTRAL** 20-39 WEAK

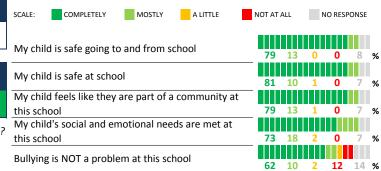
0-19 VERY WEAK

### **SURVEYED PARENT RACE**



## **SCHOOL SAFETY**

How much do you agree with the following statements about your child's school?



### **QUALITY OF FACILITIES**

**VERY STRONG** 90 My School's Score

How would you rate the quality of the following facilities at your school?



### **ADDITIONAL ITEMS**

How much do you agree with the following statements?									
SCALE:	COMPLETELY	MOSTLY	A LITTLE	NOT /	AT ALL	N	O RESP	ONSE	
The school's policies and programs reflect the									
diversity of the families in the community			70	19	2	0	8	%	
Students and parents are treated fairly regardless				SS					
of social or cultural background			7	15	0	0	7	%	
There are many different ways I can be involved									
with the school			6	7 21	2	2	8	%	



child (strengths, weaknesses, etc.)

support my child in school

The teacher(s) provides suggestions for how to